DAILY COTTON REPORT

19 Aug 2024

- COTTON
- COCUDAKL
- KAPAS

Kedia Stock & Commodities Research Pvt. Ltd.



Research Advisory | White Labelling | Digital Marketing

DAILY COTTON UPDATE

19 Aug 2024

KEDIA ADVISORY

Cotton Complex

Commodity	Expiry	Open	High	Low	Close	% Change
COTTONCANDY	30-Sep-24	56800.00	56850.00	56800.00	56830.00	-0.53
COCUDAKL	20-Sep-24	3,145.00	3,275.00	3,145.00	3,256.00	3.33
COCUDAKL	20-Dec-24	2,980.00	3,000.00	2,972.00	2,983.00	0.20
KAPAS	30-Apr-25	1,585.00	1,615.00	1,585.00	1,591.00	0.47

International Rates

Commodity	Price	Open	High	Low	% Chg
US COTTON	68.03	67.38	68.21	67.38	1.16
ZCE COTTON	13315.00	13325.00	13390.00	13260.00	-0.04
ZCE COTTON YARN	18780.00	18690.00	18860.00	18685.00	0.62
USDINR	83.96	83.98	83.94	83.96	-0.01

Cotton candy prices declined by -0.53% to settle at 56,830 due to profit booking after a recent rally, which was driven by concerns over reduced acreage in the current kharif cropping season. The Cotton Association of India (CAI) reported that cotton acreage has decreased by around 9% to 110.49 lakh hectares compared to 121.24 lakh hectares during the same period last year. The total acreage is expected to be around 113 lakh hectares this year, down from 127 lakh hectares in the previous year. This shift in acreage is attributed to cotton farmers moving to other crops due to lower yields and high production costs. CAI President Atul Ganatra highlighted that the cotton balance sheet for the next year's opening stocks will be tight, primarily due to increased exports to Bangladesh. Cotton exports from India have risen unexpectedly from 15 lakh bales to 28 lakh bales, driven by strong demand from Bangladesh. India's cotton production and consumption are both estimated at around 325 lakh bales for 2023-24, with exports at 28 lakh bales and imports at 13 lakh bales, leaving a gap that will reduce last year's stock. Global cotton production has also been revised downward by 2.6 million bales, mainly due to lower area and production in the United States and India. World ending stocks are projected to decrease by 5 million bales from July to 77.6 million bales. Technically, the cotton candy market is experiencing long liquidation, with open interest remaining unchanged. Prices are currently supported at 56,810, with a potential test of 56,780 levels if this support is breached. On the upside, resistance is expected at 56,860, and a move above this level could see prices testing 56,880.

Disclaimer: http://bit.ly/2ziDavw









Spot Rates

Commodity	Location	Price	% Chg
29 mm Cotton	राजकोट	27,208.25	-0.32
29 mm Cotton	कादी	27,249.70	0

Open Interest Snapshot

Commodity	Expiry	% Change	% Oi Change	Oi Status
COTTONCANDY	30-Sep-24	-0.53	0.00	Long Liquidation

Technical Chart




BUY COTTONCANDY SEP @ 56500 SL 56200 TGT 57000-57400. MCX

COTTONCANDY 30-Sep-24 56830.00 56880.00 56860.00 56830.00 56810.00 567	780.00

Disclaimer: http://bit.ly/2ziDavw





Spot Rates

Commodity	Location	Price	% Chg
Cotton Seed Oilcake	आकोला	3,040.60	0.79
Cotton Seed Oilcake	कादी	3,063.30	-0.65

Open Interest Snapshot

Commodity	Expiry	% Change	% Oi Change	Oi Status
COCUDAKL	20-Sep-24	3.33	-0.29	Short Covering
COCUDAKL	20-Dec-24	0.20	0.68	Fresh Buying

Technical Chart




BUY COCUDAKL SEP @ 3240 SL 3200 TGT 3290-3330. NCDEX

Trading Levels

Commodity	Expiry	Close	R2	R1	PP	S1	S2
COCUDAKL	20-Sep-24	3,256.00	3355.00	3225.00	3225.00	3175.00	3095.00
COCUDAKL	20-Dec-24	2,983.00	3013.00	2985.00	2985.00	2970.00	2957.00

Disclaimer: http://bit.ly/2ziDavw







Spot Rates

Commodity	Location	Price	% Chg
Kapas	राजकोट	1,518.55	-0.54
Kapas	कादी	1,520.60	0

Open Interest Snapshot

Commodity	Expiry	% Change	% Oi Change	Oi Status
KAPAS	30-Apr-25	0.47	0.00	Short Covering






BUY KAPAS APR @ 1580 SL 1565 TGT 1595-1610. NCDEX

Trading Levels

Commodity	Expiry	Close	R2	R1	PP	S1	S2
KAPAS	30-Apr-25	1,591.00	1627.00	1609.00	1597.00	1579.00	1567.00

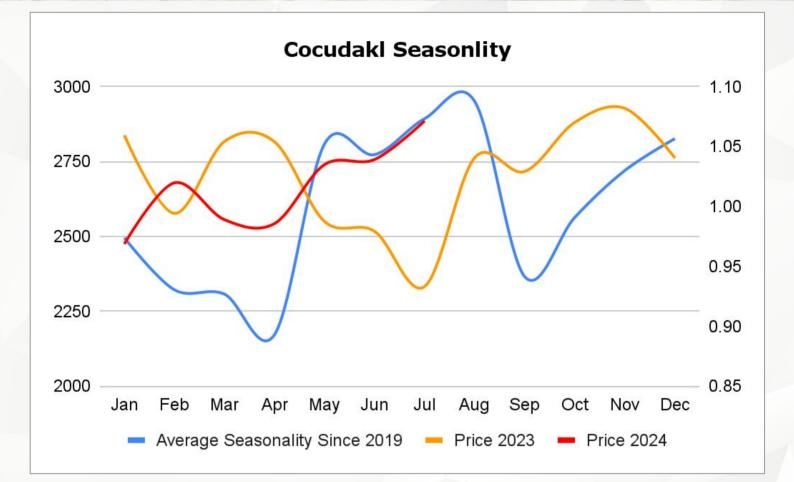


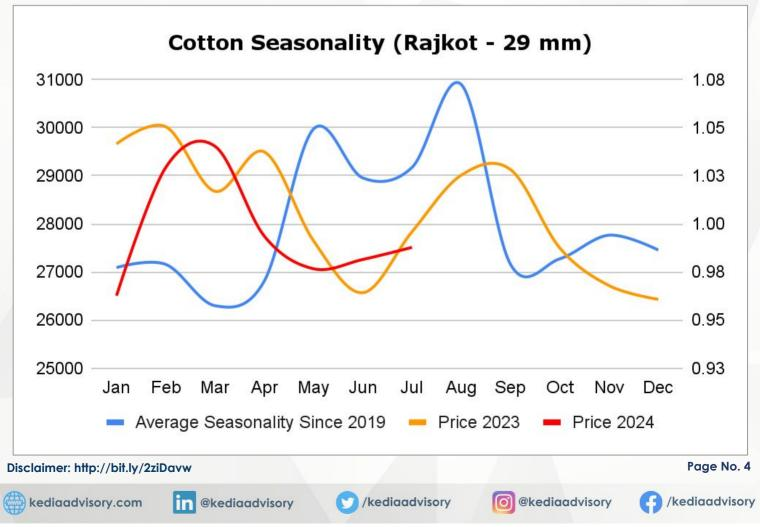




Seasonality 19 Aug 2024

KEDIA ADVISORY







DISCLAIMER

This Report is prepared and distributed by Kedia Stocks & Commodities Research Pvt Ltd. Our SEBI REGISTRATION NUMBER - INH000006156. for information purposes only. The recommendations, if any, made herein are expressions of views and/or opinions and should not be deemed or construed to be neither advice for the purpose of purchase or sale through KSCRPL nor any solicitation or offering of any investment /trading opportunity. These information/opinions/ views are not meant to serve as a professional investment guide for the readers. No action is solicited based upon the information provided herein. Recipients of this Report should rely on information/data arising out of their own investigations. Readers are advised to seek independent professional advice and arrive at an informed trading/investment decision before executing any trades or making any investments. This Report has been prepared on the basis of publicly available information, internally developed data and other sources believed by KSCRPL to be reliable. KSCRPL or its directors, employees, affiliates or representatives do not assume any responsibility for or warrant the accuracy, completeness, adequacy and reliability of such information/opinions/ views. While due care has been taken to ensure that the disclosures and opinions given are fair and reasonable, none of the directors, employees, affiliates or representatives of KSCRPL shall be liable for any direct, indirect, special, incidental, consequential, punitive or exemplary damages, including lost profits arising in any way whatsoever from the information/opinions/views contained in this Report. The possession, circulation and/or distribution of this Report may be restricted or regulated in certain jurisdictions by appropriate laws. No action has been or will be taken by KSCRPL in any jurisdiction (other than India), where any action for such purpose (s) is required. Accordingly, this Report shall not be possessed, circulated and/ or distributed in any such country or jurisdiction unless such action is in compliance with all applicable laws and regulations of such country or jurisdiction. KSCRPL requires such a recipient to inform himself about and to observe any restrictions at his own expense, without any liability to KSCRPL. Any dispute arising out of this Report shall be subject to the exclusive jurisdiction of the Courts in India.

KEDIA ADVISORY

KEDIA STOCKS & COMMODITIES RESEARCH PVT LTD

Mumbai, India SEBI REGISTRATION NUMBER - INH000006156 For more details, please contact: +91 93234 06035 / 96195 51022 Email: info@kediaadvisory.com

Regd.Off.: 1, 2, 3 & 4, 1st Floor, Tulip Bldg, Flower Valley Complex, Khadakpada Circle, Kalyan-(W), Mumbai-421301